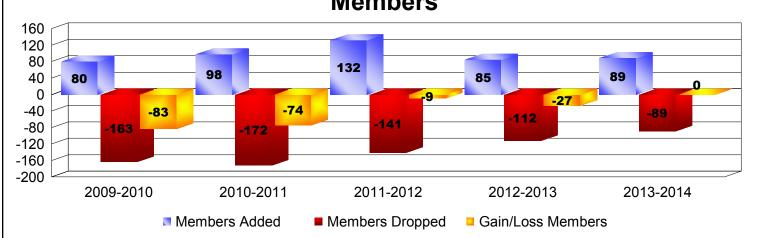
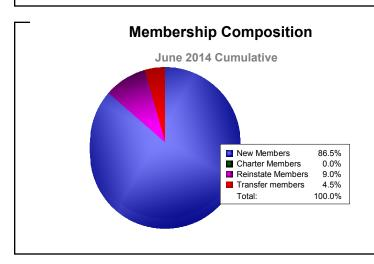
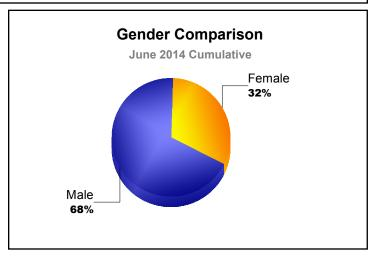
District 28 T

Year	New Clubs	Dropped Clubs	Gain/ Loss Clubs	New Members	Charter Members	Reinstate Members	Transfer Members	Total Member Added	Total Members Dropped	Gain/ Loss Members
2009-2010	0	-1	-1	73	0	4	3	80	-163	-83
2010-2011	0	-4	-4	94	0	2	2	98	-172	-74
2011-2012	0	-3	-3	121	0	9	2	132	-141	-9
2012-2013	0	0	0	78	0	7	0	85	-112	-27
2013-2014	0	0	0	77	0	8	4	89	-89	0
Average	0	-2	-2	89	0	6	2	97	-135	-39
0 -0.5 -1 -1 -1 -1 -1 -1 -1 -1 -1 -1 -1 -1 -1										
2009-2010			2010-2011 New Clubs		2011-2012 Dropped Clubs Ga		2012-2013		2013-2014	
Members										







MBR0065